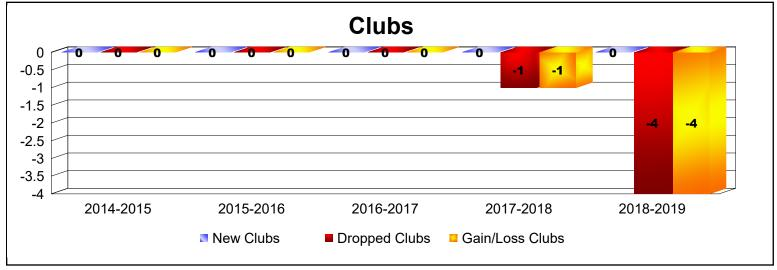
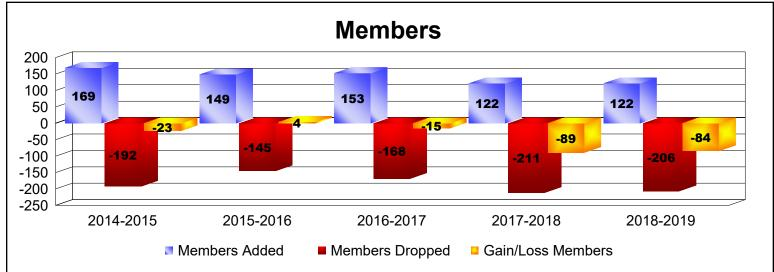
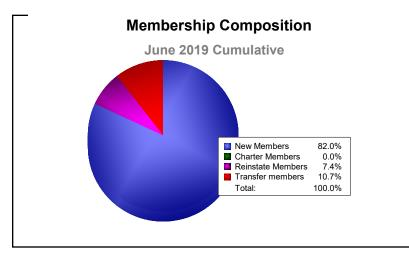
District 3 E

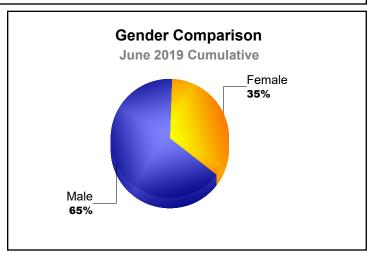
As of June 2019 Cumulative

Year	New Clubs	Dropped Clubs	Gain/ Loss Clubs	New Members	Charter Members	Reinstate Members	Transfer Members	Total Member Added	Total Members Dropped	Gain/ Loss Members
2014-2015	0	0	0	149	1	10	9	169	-192	-23
2015-2016	0	0	0	138	1	4	6	149	-145	4
2016-2017	0	0	0	141	0	3	9	153	-168	-15
2017-2018	0	-1	-1	114	2	4	2	122	-211	-89
2018-2019	0	-4	-4	100	0	9	13	122	-206	-84
Average	0	-1	-1	128	1	6	8	143	-184	-41









MBR0065 Page 1 of 1 10/23/2019 1:29:21PM